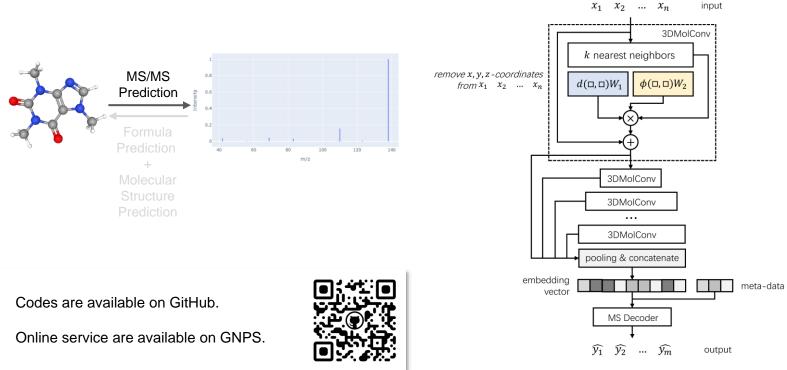


A Machine Learning Model for Chemical Formula Prediction Using Tandem Mass Spectra of Compounds

Yuhui Hong, Haixu Tang Luddy School of Informatics, Computing, and Engineering Indiana University, Bloomington, IN 47408, USA

The authors declare no competing financial interest.

From MS/MS Prediction to Formula Prediction

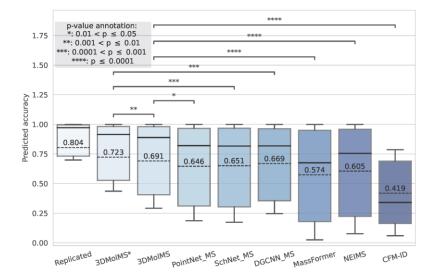


Architecture of 3DMoIMS

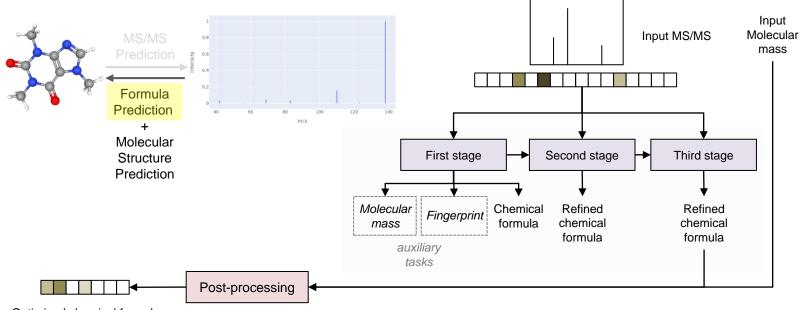
From MS/MS Prediction to Formula Prediction

	Positive ion mode		Negative ion mode	
	# spectra	# compounds	# spectra	# compounds
NIST20	27085	2492	1749	193
Agilent PCDL	35373	11239	8362	2942
Unique	62458	13295	10111	3080

Performances of MS/MS Prediction on Agilent QTOF [M+H]+



From MS/MS Prediction to Formula Prediction



Optimized chemical formula

Related Work: SIRIUS4

• Fragmentation tree^{[1][2]} can only process singlecharged MS/MS because it relies on the neutral loss, e.g., H2O.

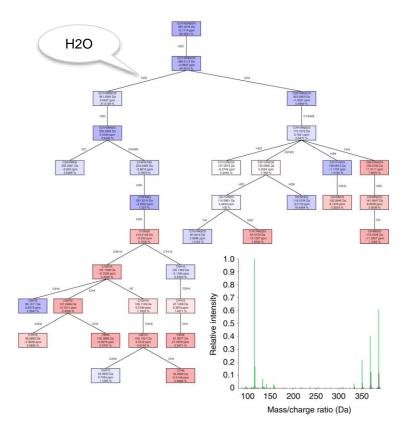
lon modes

Whenever SIRIUS requires the ion mode, it should be given in the following format:

[M+ADDUCT]+ for positive ions [M+ADDUCT]- for negative ions [M-ADDUCT]- for losses [M]+ for instrinsically charged compounds

ADDUCT is the molecular formula of the adduct. The most common ionization modes are [M+H]+, [M+Na]+, [M-H]-, [M+C1]-. Currently, SIRIUS supports only single-charged compounds, so [M+2H]2+ is not valid. For intrinsic charged compounds [M]+ and [M]- should be used.

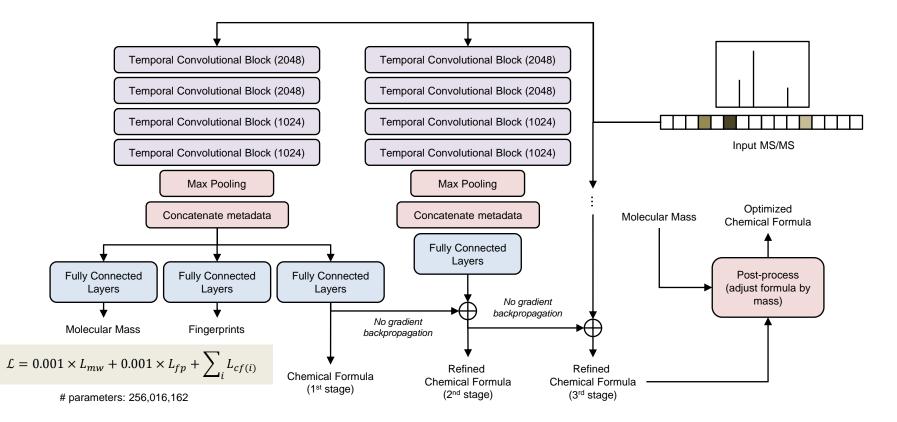
• Computations are time consuming.



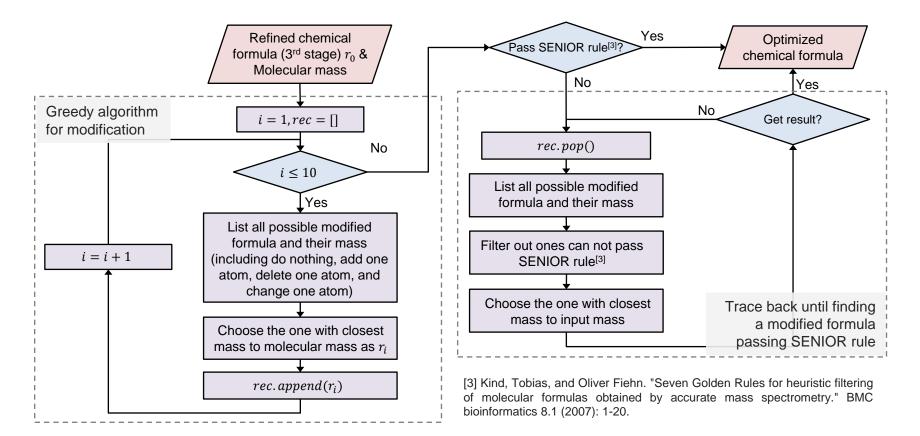
Fragmentation tree that explains the experimentally observed MS/MS fragmentation pattern of the ion with m/z 387.322.

[1] Dührkop, Kai, et al. "SIRIUS 4: a rapid tool for turning tandem mass spectra into metabolite structure information." *Nature methods* 16.4 (2019): 299-302.
[2] Rasche, Florian, et al. "Computing fragmentation trees from tandem mass spectrometry data." Analytical Chemistry 83.4 (2011): 1243-1251.

Our Methods



Our Methods (Post-processing)



Our Methods (SENIOR rule)

SENIOR rule:

- 1. The sum of valences or the total number of atoms having odd valences is even;
- 2. The sum of valences is greater than or equal to twice the maximum valence;
- 3. The sum of valences is greater than or equal to twice the number of atoms minus 1.

```
e.g., C9H14O3 passes SENIOR rule.
```

 $4 \times 9 + 1 \times 14 + 2 \times 3 = 56$; The valences of C, H, and O are 4, 1, and 2, respectively. $56 \ge 2 \times 4$; $56 \ge 2 \times (9 + 14 + 3 - 1) = 50$;

[3] Kind, Tobias, and Oliver Fiehn. "Seven Golden Rules for heuristic filtering of molecular formulas obtained by accurate mass spectrometry." BMC bioinformatics 8.1 (2007): 1-20.

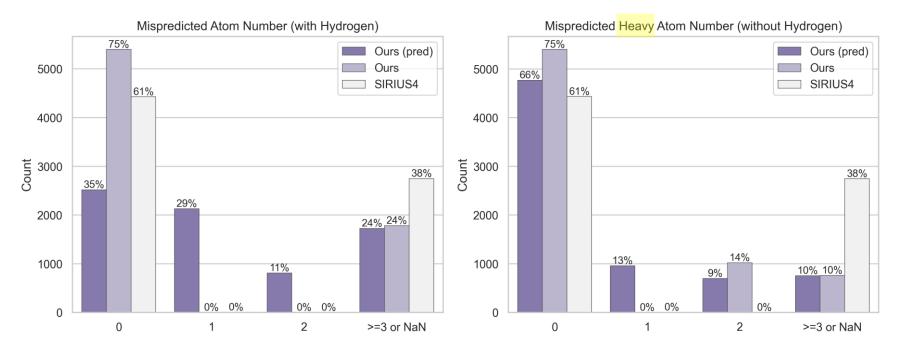
Experiment Data Preprocessing

We collected **70,111** spectra of **14,376** compounds with masses from the Quadrupole Time-of-Flight (Q-TOF) MS/MS library of Agilent and NIST20.

The compounds are randomly split into training and test sets with a ratio of 9:1.

- 1. The spectra with less than 5 peaks are removed because they are typically unreliable;
- 2. The spectra with m/z greater than 1500 are discarded because only a few spectra are from such large molecules;
- 3. Only the spectra with the precursor types of M+H and M-H are retained;
- 4. Only the compounds with fewer than 300 atoms are retained because only a few compounds in the library have more than 300 atoms;
- 5. Only the molecules composed by the most common atoms (C, H, O, N, F, S, Cl, P, B, I and Br) are retained.

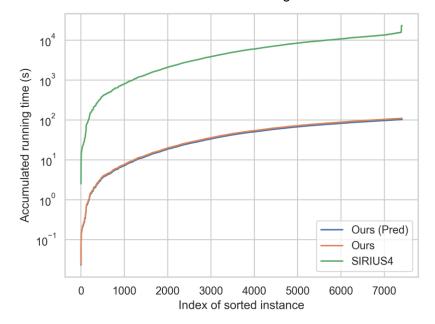
Results on Single Charged MS/MS (accuracy)



Ours (pred) denotes the results from machine learning model without post-processing.

Results on Single Charged MS/MS (speed)

Accumulated Running Time



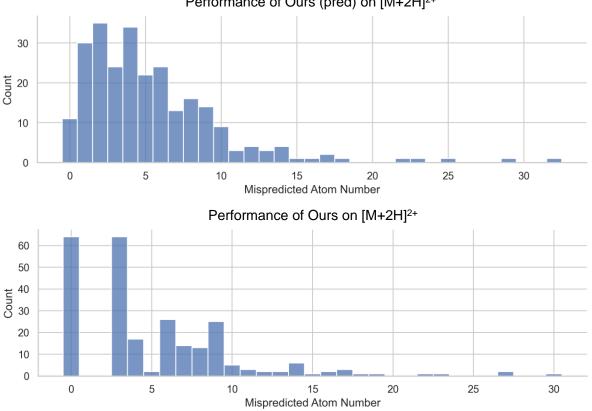
The compounds have been arranged in ascending order based on their mass.

Results on Double Charged MS/MS

The double charged MS/MS Agilent PCDL and from NIST20 are gathered as an additional test set.

The model trained on single charged MS/MS are applied directly to the double charged MS/MS.

# Spectra	# Compound	
256	197	



Performance of Ours (pred) on [M+2H]²⁺

Takeaways

- We presented a deep learning model with post-processing for chemical formula prediction achieving state-ofthe-art performance on QTOF MS/MS.
- Our model is efficient, and it can be extended to MS/MS with different adducts.

Thank you!

Please find the codes of 3DMoIMS on GitHub.

We will release the codes for chemical formula prediction soon!



Acknowledgement

We appreciate Dr. Sujun Li, Dr. Christopher J. Welch, and Dr. Shane Tichy for their contribution of MS/MS data collection and invaluable advice on data preprocessing. We are indebted to Dr. Mingxun Wang for his invaluable advice and his effort to build the online service of 3DMoIMS.

Funding

We acknowledge the Center for Bioanalytical Metrology (CBM), an NSF Industry-University Cooperative Research Center, for providing funding under grant NSF IIP-1916645. This work was also partially supported by National Science Foundation grant DBI-2011271.